

Theatre Passe Muraille Mainspace Venue Guide



Welcome!

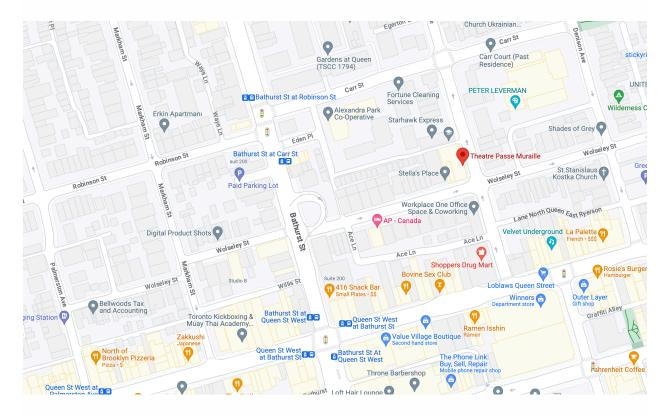
We are looking forward to having you join us at Theatre Passe Muraille in the Mainspace. Below is some helpful information that will tell you what to expect when you come to the show.

Table of Contents

Getting Here	3
Arriving	6
Before the Show	8
Entering the Building	10
Lobby	11
Performance Space	12
During a Relaxed Performance	14
Quiet Zone	15
Washrooms	.16
Thank You	17

Getting Here

Theatre Passe Muraille is located at the corner of Ryerson Avenue and Wolseley Street. The address is 16 Ryerson Avenue. This is one block north of Queen Street West and one block east of Bathurst Street.





There are numerous bike racks on the south side of the building on Wolseley Street. Please make sure you bring a lock to secure your bike. If you are using Bike Share, you can dock your bike at Wolseley Street and Augusta Avenue.



Streetcar

The closest accessible streetcar route is 501 Queen. Get off at Bathurst Street and make your way north. Turn right onto Wolseley Street, then left on Ryerson Avenue. The theatre is approximately 250 metres from the streetcar stop at Queen Street West and Bathurst Street.



Subway

Osgoode Station is the closest subway station. To get to the theatre from here, walk west along Queen Street West, turn right on Ryerson Avenue, and walk one block north.

You can also go to St. Andrew Station. When you get to the station, take the 501 Queen streetcar to Bathurst Street. Make your way north, turn right onto Wolseley Street, then left on Ryerson Avenue.

Taxi

There will be enough room for taxis to make pickups and drop-offs right in front of the main entrance on Ryerson Avenue. Please let staff or a volunteer know if you need assistance calling a taxi.

ີ ເປັ້າ Wheel-Trans

There will be enough room for Wheel-Trans for make pickups and drop-offs right in front of the main entrance on Ryerson Avenue.


P Parking

Limited paid street parking is available across the street from the venue on the east side of Ryerson Avenue. There is also street parking available on the north side of Wolseley Street on the east and west sides of Ryerson Avenue.

The closest paid parking lot is located at the corner of Wolseley Street and Denison Avenue. The address is 15 Denison Avenue. This is one block east of the venue.

Arriving

This is what the building looks like from the main entrance, which is on Ryerson Avenue.



This is what the building looks like if you are coming north from Ryerson Avenue.



Before the Show

During the Fringe, you wait outside the venue until your show is announced. This is also where our Front of House is located.

You may need to visit our Front of House if you want to:

- Indicate that you require priority seating
- Indicate that you require alternative seating
- Indicate that you require accessible seatings
- Pick up an assisted listening device
- Pick up a headset and receiver for audio described performances
- Pick up earplugs or fidget toys
- Review the venue guide
- Review the access guide for select performances

Our Front of House will be located in front of the main entrance on Ryerson Avenue.

You will wait in the ticket holders' line. Ticket holders will line up on Ryerson Avenue, leading south and curving around the building onto Wolseley Street.



Fringe staff wear black or white t-shirts and volunteers wear purple t-shirts and would be happy to help you!


Entering the Building

A Front of House person will audibly announce, as well as hold up a sign, for priority seating for anyone requiring extra time. This includes patrons using accessible or alternative seating. If that's you, then you will enter.

A Front of House person will then make a general entrance announcement and hold up a sign for everyone to enter the theatre a few minutes later. If you haven't already gone in, then it's time.

Lobby

When you enter the doors, you will be in the lobby. This is what the lobby looks like:



Performance Space

These are the doors to the Mainspace. The Mainspace is located on the main floor directly across from the main entrance.



This is where you will sit and watch the show. You can sit in whichever seat you like! Accessible seating is located in the front row. Chairs can be removed or rearranged to accommodate mobility devices as needed.



This is what the stage may look like from the audience.



During a Relaxed Performance

If you are coming for a relaxed performance, there will be a short introduction before the show starts. Someone from the company will let you know a little about the show, characters, and if there is anything that may be surprising during the performance. You can also expect reduced sound and lighting effects. The house lights will be on at a low level so that you can enter and exit safely at any time. Audience members are free to sit or stand, make noise as they need to, or use fidgets as needed. We want you to be comfortable.

Quiet Zone

If you need to leave the theatre during the show for any reason, you are welcome to sit in the quiet zone, which is located in the main lobby on the benches. You may still hear some of the sounds from the show while you are in the quiet zone, but it will be quieter than inside the theatre space.

Washrooms

There are gender neutral washrooms on the main floor. When facing the box office in the lobby, turn left and head down the hallway to the washrooms.



There is a single occupancy accessible washroom on the right side of the washroom hallway. There is an automatic door opener on this washroom.

Thank you

We hope you have a good time at the Toronto Fringe Festival.

If you want to tell us about your time or have feedback that you would like to share, you can call us, write to us, or send us an email.

Our address is

100 Broadview Avenue, Suite 322 Toronto, ON M4M 3H3 Canada

Our email address is

general@fringetoronto.com

Our phone number is 416-966-1062

Thank you for coming.